
# E3XR-GM

CSM E3XR-GM DS E 2 1

# **Detect Register Marks for Packaging.**



# **Ordering Information**

Power supply voltage	Operation mode	Light source	Model
12 to 24 VDC	Light-ON Dark-ON (selectable)	Red LED	E3XR-GM5RE4
		Green LED	E3XR-GM5GE4

Note: Models with PNP output are also available.

# **Ratings and Specifications**

Sensing method		Through-beam (grooved models)		
Item	Model	E3XR-GM5RE4	E3XR-GM5GE4	
Light source (wavelength)		Red LED (660 nm)	Green LED (565 nm)	
Power supply voltage		12 to 24 VDC±10%, ripple (p-p): 10% max.		
Current consumption		40 mA max.		
Sensing distance		Groove width of 5 mm		
Sensing object		Marks on transparent sheets (2 x 3 mm min.)		
Response time		Operate or reset: 0.5 ms max.	Operate or reset: 1 ms max.	
Control output		Output transistor: NPN Output current: 1.5 to 4 mA, Load current: 80 mA max. (residual voltage: 1 V max.)		
Ambient illumination	Incandescent lamp	3,000 lx max.		
(receiver side)	Sunlight	10,000 lx max.		
Ambient temperature range		Operating: -25 to 55°C, Storage: -25 to 70°C		
Ambient humidity range		Operating: 35% to 85%, Storage: 35% to 95%		
Vibration resistance (destruction)		10 to 55 Hz, 1.5-mm double amplitude for 2 h each in X, Y, and Z directions		
Shock resistance (destruction)		500 m/s <sup>2</sup> 3 times each in X, Y, and Z directions		
Dielectric strength		500 VAC, 50/60 Hz for 1 min between current-carrying parts and case		
Degree of protection		IEC IP65		
Indicators		Light indicator (red), stability indicator (green)		
Material	Case	PBT (polybutylene terephthalate)		
	Lens	Acrylics		

# **Safety Precautions**

# **MARNING**

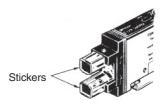
This product is not designed or rated for ensuring safety of persons.

Do not use it for such purposes.



## **Precautions for Correct Use**

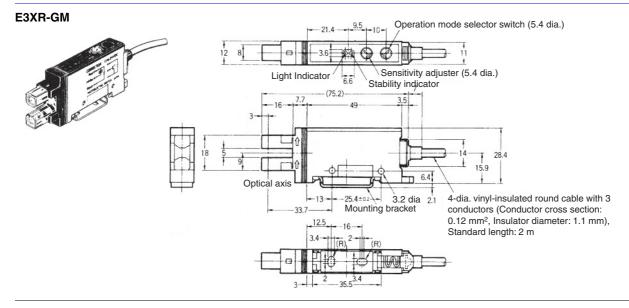
- Do not use the product in atmospheres or environments that exceed product ratings.
- Light may be received if there is a reflective object at the tip of the lens. If this occurs, attached the supplied black stickers to the lens tips (E3XR-GM5□E4).



(Unit: mm)

## **Dimensions**

Unless otherwise specified, the tolerance class IT16 is used for dimensions in this data sheet.



In the interest of product improvement, specifications are subject to change without notice.

#### **Read and Understand This Catalog**

Please read and understand this catalog before purchasing the products. Please consult your OMRON representative if you have any questions or comments.

### Warranty and Limitations of Liability

#### WARRANTY

OMRON's exclusive warranty is that the products are free from defects in materials and workmanship for a period of one year (or other period if specified) from date of sale by OMRON.

OMRON MAKES NO WARRANTY OR REPRESENTATION, EXPRESS OR IMPLIED, REGARDING NON-INFRINGEMENT, MERCHANTABILITY, OR FITNESS FOR PARTICULAR PURPOSE OF THE PRODUCTS. ANY BUYER OR USER ACKNOWLEDGES THAT THE BUYER OR USER ALONE HAS DETERMINED THAT THE PRODUCTS WILL SUITABLY MEET THE REQUIREMENTS OF THEIR INTENDED USE. OMRON DISCLAIMS ALL OTHER WARRANTIES, EXPRESS OR IMPLIED.

#### LIMITATIONS OF LIABILITY

OMRON SHALL NOT BE RESPONSIBLE FOR SPECIAL, INDIRECT, OR CONSEQUENTIAL DAMAGES, LOSS OF PROFITS OR COMMERCIAL LOSS IN ANY WAY CONNECTED WITH THE PRODUCTS, WHETHER SUCH CLAIM IS BASED ON CONTRACT, WARRANTY, NEGLIGENCE, OR STRICT LIABILITY

In no event shall the responsibility of OMRON for any act exceed the individual price of the product on which liability is asserted.

IN NO EVENT SHALL OMRON BE RESPONSIBLE FOR WARRANTY, REPAIR, OR OTHER CLAIMS REGARDING THE PRODUCTS UNLESS OMRON'S ANALYSIS CONFIRMS THAT THE PRODUCTS WERE PROPERLY HANDLED, STORED, INSTALLED, AND MAINTAINED AND NOT SUBJECT TO CONTAMINATION, ABUSE, MISUSE, OR INAPPROPRIATE MODIFICATION OR REPAIR.

## **Application Considerations**

#### **SUITABILITY FOR USE**

OMRON shall not be responsible for conformity with any standards, codes, or regulations that apply to the combination of products in the customer's application or use of the products.

At the customer's request, OMRON will provide applicable third party certification documents identifying ratings and limitations of use that apply to the products. This information by itself is not sufficient for a complete determination of the suitability of the products in combination with the end product, machine, system, or other application or use.

The following are some examples of applications for which particular attention must be given. This is not intended to be an exhaustive list of all possible uses of the products, nor is it intended to imply that the uses listed may be suitable for the products:

- Outdoor use, uses involving potential chemical contamination or electrical interference, or conditions or uses not described in this catalog.
- Nuclear energy control systems, combustion systems, railroad systems, aviation systems, medical equipment, amusement machines, vehicles, safety equipment, and installations subject to separate industry or government regulations.
- Systems, machines, and equipment that could present a risk to life or property.

Please know and observe all prohibitions of use applicable to the products.

NEVER USE THE PRODUCTS FOR AN APPLICATION INVOLVING SERIOUS RISK TO LIFE OR PROPERTY WITHOUT ENSURING THAT THE SYSTEM AS A WHOLE HAS BEEN DESIGNED TO ADDRESS THE RISKS, AND THAT THE OMRON PRODUCTS ARE PROPERLY RATED AND INSTALLED FOR THE INTENDED USE WITHIN THE OVERALL EQUIPMENT OR SYSTEM.

## PROGRAMMABLE PRODUCTS

OMRON shall not be responsible for the user's programming of a programmable product, or any consequence thereof.

#### **Disclaimers**

#### **CHANGE IN SPECIFICATIONS**

Product specifications and accessories may be changed at any time based on improvements and other reasons.

It is our practice to change model numbers when published ratings or features are changed, or when significant construction changes are made. However, some specifications of the products may be changed without any notice. When in doubt, special model numbers may be assigned to fix or establish key specifications for your application on your request. Please consult with your OMRON representative at any time to confirm actual specifications of purchased products.

#### **DIMENSIONS AND WEIGHTS**

Dimensions and weights are nominal and are not to be used for manufacturing purposes, even when tolerances are shown.

#### PERFORMANCE DATA

Performance data given in this catalog is provided as a guide for the user in determining suitability and does not constitute a warranty. It may represent the result of OMRON's test conditions, and the users must correlate it to actual application requirements. Actual performance is subject to the OMRON Warranty and Limitations of Liability.

#### **ERRORS AND OMISSIONS**

The information in this document has been carefully checked and is believed to be accurate; however, no responsibility is assumed for clerical, typographical, or proofreading errors, or omissions.

2008.9

In the interest of product improvement, specifications are subject to change without notice.

